



Cookie Jar Letters

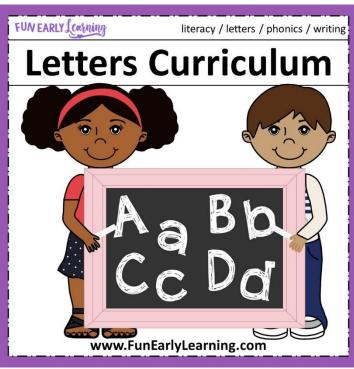


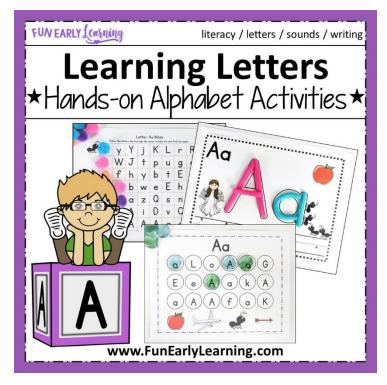
www.FunEarlyLearning.com

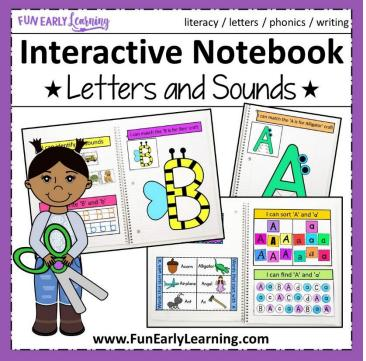


YOU MAY ALSO ENJOY THESE ACTIVITIES











Terms of Use:

You may:

- download this file by visiting FunEarlyLearning.com.
- save this file to your computer.
- print and use as many copies as you'd like for personal use in your classroom or at home where NO profit/money is made, and shall in no way be for commercial purposes or made available through any media.
- share the link to our Fun Early Learning blog page where this printable can be downloaded.

You may not:

- download this file from any site other than FunEarlyLearning.com.
- link directly to this pdf. You may direct people to the Fun Early Learning web page where this pdf is located.
- claim this file as your own.
- alter this electronic file, whether it be deletion, addition, or any matter.
- sell or in any way profit from this electronic file.
- print this file and then sell that printed copy to others.
- store or distribute this file on any other website or another location where others are able to electronically retrieve it (such as Dropbox, One Drive, Facebook, etc.).
- email or send this file in any way to anyone. They must download it themselves directly from our website.

Copyright

All Content included on this website, such as text, graphics, logos, images, and software, is the property of Fun Early Learning or its Content suppliers and is protected by the U.S. and international copyright laws. The reproduction, modification, distribution, republication, display or performance of the Content on this website is strictly prohibited. All images/photos/clip art in this resource were created by Fun Early Learning, and cannot be copied, redistributed, altered, or sold.

This file is for personal or classroom use only. It is not for commercial use. By using it, you agree that you will not copy or reproduce this file except for your own personal, non-commercial use.

Questions?

If you are unclear about our Terms of Use, we're happy to help! Please email us at info@FunEarlyLearning.com and ask before making a purchase or downloading if your intended use is not covered by what is written here. We'll do our best to respond promptly. ©



Cookie Jar Letters & Sounds

About:

Thank you so much for downloading this product! I hope it will be a great resource for you and that you will love it as much as I do! Please don't hesitate to contact me if you have any questions or concerns. I'm here to help in any way I can. Although I proof read these activities many times, sometimes errors do slip through. Please give me the opportunity to fix any errors or typos. You can email me at info@FunEarlyLearning.com.

Please consider leaving a review. I am grateful for each one you provide. It is so beneficial for me and parents / educators needing learning materials.

Our Cookie Jar Letters and Sounds activity helps children work on early literacy skills. They will learn uppercase letters, lowercase letters, and letter-sound correspondence as they match the cookies to the jars. This activity can be played with different age and ability levels! You can match uppercase letters or lowercase letters to the cookie jar letters or sounds mats. This activity comes in color or black and white.

Please note that the directions contain affiliate links.

Prep:

Step 1: Print all pages 5-13 in color or pages 14-22 in black and white.

Step 2: <u>Laminate</u> the colored pages and <u>cut out</u> the cookies on pages 11-13. Or color the black and white version, laminate, and cut out the cookies on pages 20-22.

Directions:

Step 1: Place the cookie jar you would like to complete on the table.

Step 2: For the Cookie Jar Letter mats, match either the cut out uppercase or lowercase cookies to the mat. For the Cookie Jar Sounds mats, say the name of the picture and listen closely to it's beginning sound. Match the cookie to the picture. (i.e. the letter 'A' matches the ant picture).

Step 3: Continue to match all of the cut out cookies to the cookie jar until every cookie is in the jar.

Check out our website and social media for more freebies, ideas, and teaching tips!























