


literacy / letters / writing

# **Dab-a-Dot Letters** FREE Q-Tip Painting Activity!



### www.FunEarlyLearning.com



#### Terms of Use:

#### You may:

- download this file by visiting FunEarlyLearning.com or our TPT store.
- save this file to your computer.
- print and use as many copies as you'd like for personal use in your classroom or at home where NO profit/money is made, and s hall in no way be for commercial purposes or made available through any media.
- share the link to our Fun Early Learning blog page where this printable can be downloaded.

#### You may not:

- download this file from any site other than FunEarlyLearning.com or our TPT store.
- link directly to this pdf. You may direct people to the Fun Early Learning web page where this pdf is located.
- claim this file as your own.
- alter this electronic file, whether it be deletion, addition, or any matter.
- sell or in any way profit from this electronic file.
- print this file and then sell that printed copy to others.
- store or distribute this file on any other website or another location where others are able to electronically retrieve it such as Dropbox, One Drive, Facebook, etc.).
- email or send this file in any way to anyone. They must download it themselves directly from our website.

#### Copyright

All Content included on this website, such as text, graphics, logos, images, and software, is the property of the Fun Early Learning or its Content suppliers and is protected by the U.S. and international copyright laws. The reproduction, modification, distribution, republication, display or performance of the Content on this website is strictly prohibited.

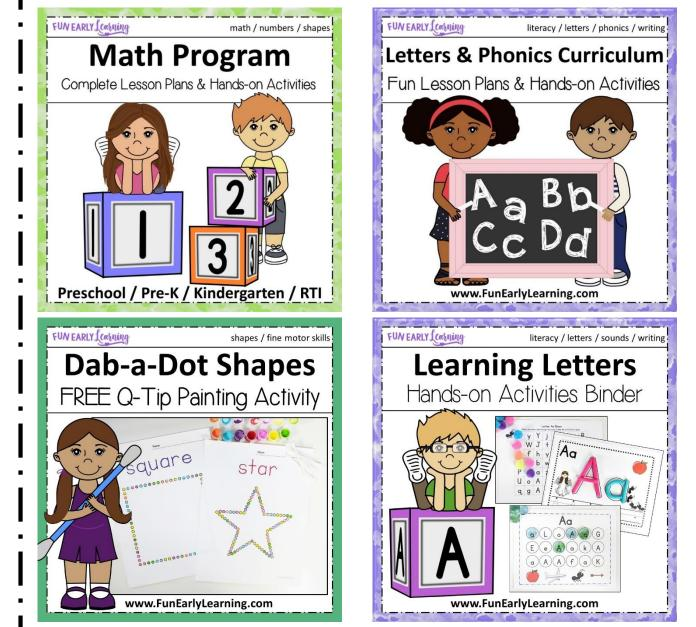
This file is for personal or classroom use only. It is not for commercial use. By using it, you agree that you will not copy or reproduce this file except for your own personal, non-commercial use.

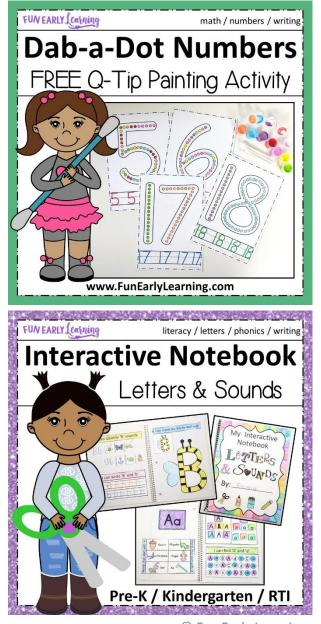
#### **Questions?**

If you are unclear about our Terms of Use, we're happy to help! Please email us at info@FunEarlyLearning.com and ask before making a purchase or downloading if your intended use is not covered by what is written here. We'll do our best to respond promptly. ③

## FUN EARLY Learning

### YOU MAY ALSO ENJOY THESE ACTIVITIES







#### About:

Thank you so much for downloading this product! We hope it will be a great resource for you and that you will love it as much as we do! Please don't hesitate to contact us if you have any questions or concerns. We're here to help in any way we can.

Dab-a-Dot Letters Q-Tip Painting activity is a fun way to teach children letter identification, letter formation, and to build fine motor skills! Children will dip a q-tip in paint and dab a dot in the center of each dot on the page. They will then trace the letters at the bottom of the page.

Please note that the directions contain affiliate links.

#### Prep:

Step 1: Print all pages 5-17 in black and white.

Step 2: Use the page as is for a worksheet or if you'd like to be able to reuse the pages, laminate them and use <u>washable paints</u> to wipe off at the end of each use. The page can be used whole or cut in half to separate the letters.

**Step 3:** Gather crayons/markers, paint and q-tips.

#### **Directions:**

Step 1: Say the name of the letter. Dab a q-tip in paint and dab it in each circle around the letter.

• **Step 2:** Trace the letter at the bottom of the page.

Check out our website for more freebies, ideas and teaching tips!

www.FunEarlyLearning.com

