


Fishing for Feelings

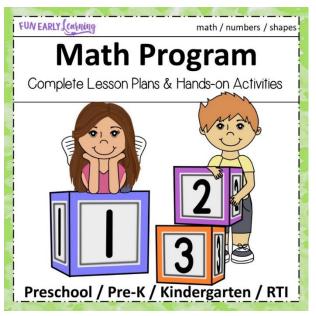
Fun Fine Motor Activity



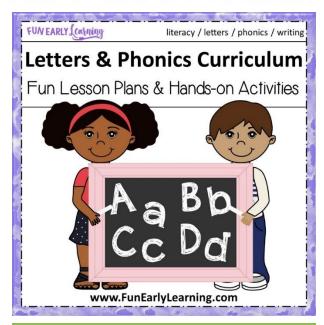
www.FunEarlyLearning.com



YOU MAY ALSO ENJOY THESE ACTIVITIES















Terms of Use:

You may:

- download this file by visiting FunEarlyLearning.com.
- save this file to your computer.
- print and use as many copies as you'd like for personal use in your classroom or at home where NO profit/money is made, and shall in no way be for commercial purposes or made available through any media.
- share the link to our Fun Early Learning blog page where this printable can be downloaded.

You may not:

- download this file from any site other than FunEarlyLearning.com.
- link directly to this pdf. You may direct people to the Fun Early Learning web page where this pdf is located.
- claim this file as your own.
- alter this electronic file, whether it be deletion, addition, or any matter.
- sell or in any way profit from this electronic file.
- print this file and then sell that printed copy to others.
- store or distribute this file on any other website or another location where others are able to electronically retrieve it such as Dropbox, One Drive, Facebook, etc.).
- email or send this file in any way to anyone. They must download it themselves directly from our website.

Copyright

All Content included on this website, such as text, graphics, logos, images, and software, is the property of the Fun Early Learning or its Content suppliers and is protected by the U.S. and international copyright laws. The reproduction, modification, distribution, republication, display or performance of the Content on this website is strictly prohibited.

This file is for personal or classroom use only. It is not for commercial use. By using it, you agree that you will not copy or reproduce this file except for your own personal, non-commercial use.

Questions?

If you are unclear about our Terms of Use, we're happy to help! Please email us at info@ FunEarlyLearning.com and ask before making a purchase or downloading if your intended use is not covered by what is written here. We'll do our best to respond promptly. ©



Fishing for Feelings Game

About:

Thank you so much for downloading this product! We hope it will be a great resource for you and that you will love it as much as we do! Please don't hesitate to contact us if you have any questions or concerns. We're here to help in any way we can.

Our Fishing for Feelings Game is a great way to talk about the different feelings we all experience. This game includes happy, surprised, silly, sad, and a fun clown.

Please note the directions contain affiliate links.

Prep:

Step 1: Print all pages in color. Pages 4 and 5 are the Feelings Mats.

Step 2: Laminate with 5 mil laminating pouches for durability.

Step 3: Cut out the faces on page 6 with scissors or a 1.5" circle punch. Use a hot glue gun and hot glue to stick a magnet on the back of the face.

Step 4: Next make the fishing pole. Gather a wooden dowel, string, and <u>magnet with a hole</u> in the middle. Tape or glue one end of the string onto the tip/end of the dowel. Then tie the other end of the string onto the magnet.

Directions:


Step 1: Place either of the Feelings Mats that you'd like to complete on the table and put the faces you cut out into a dish.

Step 2: Use the fishing pole to fish in the bowl and catch a face. Once you've caught a face, match it to the Feelings Mat. What emotion did you match?

Check out our website for more freebies, ideas, and teaching tips!

www.FunEarlyLearning.com

Fishing for Feelings



Fishing for Feelings

