


Let's Practice Isolation Sounds

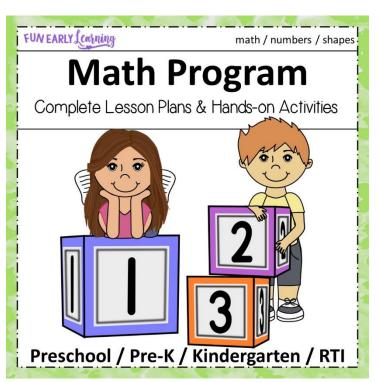
FREE Speech Activity

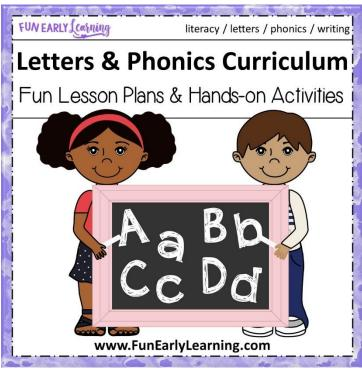


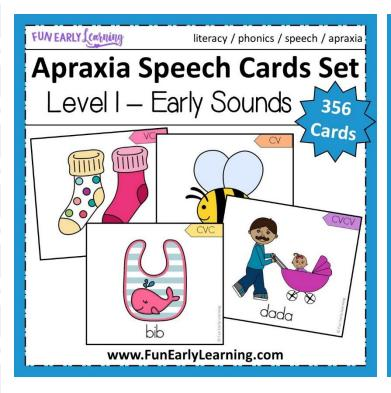
www.FunEarlyLearning.com



YOU MAY ALSO ENJOY THESE ACTIVITIES











Terms of Use:

You may:

- · download this file by visiting FunEarlyLearning.com.
- · save this file to your computer.
- print and use as many copies as you'd like for personal use in your classroom or at home where NO profit/money is made, and shall in no way be for commercial purposes or made available through any media.
- share the link to our Fun Early Learning blog page where this printable can be downloaded.

You may not:

- download this file from any site other than FunEarlyLearning.com.
- link directly to this pdf. You may direct people to the Fun Early Learning web page where this
 pdf is located.
- claim this file as your own.
- alter this electronic file, whether it be deletion, addition, or any matter.
- · sell or in any way profit from this electronic file.
- print this file and then sell that printed copy to others.
- store or distribute this file on any other website or another location where others are able to electronically retrieve it such as Dropbox, One Drive, Facebook, etc.).
- email or send this file in any way to anyone. They must download it themselves directly from our website.

Copyright

All Content included on this website, such as text, graphics, logos, images, and software, is the property of the Fun Early Learning or its Content suppliers and is protected by the U.S. and international copyright laws. The reproduction, modification, distribution, republication, display or performance of the Content on this website is strictly prohibited.

This file is for personal or classroom use only. It is not for commercial use. By using it, you agree that you will not copy or reproduce this file except for your own personal, non-commercial use.

Questions?

If you are unclear about our Terms of Use, we're happy to help! Please email us at info@ FunEarlyLearning.com and ask before making a purchase or downloading if your intended use is not covered by what is written here. We'll do our best to respond promptly. ©



Let's Practice Isolation Sounds

About:

Thank you so much for downloading this product! We hope it will be a great resource for you and that you will love it as much as we do! Please don't hesitate to contact us if you have any questions or concerns. We're here to help in any way we can.

Our Let's Practice Isolation Sounds activity helps children work on pronouncing specific sounds that they're struggling with. Each letter of the alphabet includes 4 half pages of practice with the opportunity to say the sound 10 times!

Prep:

- **Step 1:** Print all pages 4-55 single-sided in black and white if you'd like to cut the page in half. For a reusable page, you can print double-sided.
- Step 2: Use the page as is, cut in half, or laminate/insert into a page protector for a reusable page.

Step 3: Gather crayons / markers, bingo daubers, pom poms, whiteboard markers, or anything else you'd like to place over the pictures.

Directions:

- Step 1: Say the letter in the top right corner of the page. What sound(s) does it make?
 - **Step 2:** Point to a picture on the page and say it's beginning sound or say the focus letter sound(s). Every time you say the sound correctly, color the picture.
 - **Step 3:** For added fun, once you have colored all of the pictures try and think of other words that start with the same letter.

Check out our website for more freebies, ideas and teaching tips!

www.FunEarlyLearning.com

