
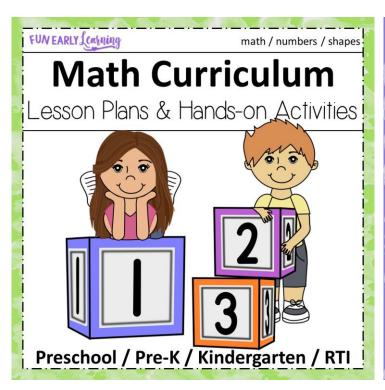


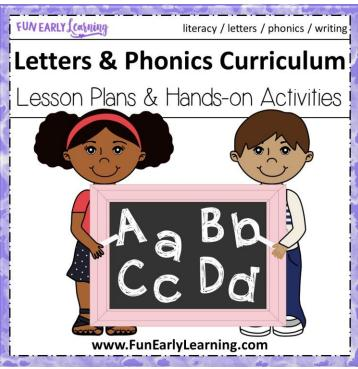
# Snap Cube Summer



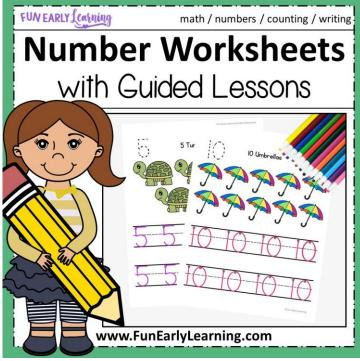


#### YOU MAY ALSO ENJOY THESE ACTIVITIES











#### **Terms of Use:**

#### You may:

- download this file by visiting FunEarlyLearning.com.
- save this file to your computer.
- print and use as many copies as you'd like for personal use in your classroom or at home where NO profit/money is made, and shall in no way be for commercial purposes or made available through any media.
- share the link to our Fun Early Learning blog page where this printable can be downloaded.

#### You may not:

- download this file from any site other than FunEarlyLearning.com.
- link directly to this pdf. You may direct people to the Fun Early Learning web page where this pdf is located.
- claim this file as your own.
- alter this electronic file, whether it be deletion, addition, or any matter.
- sell or in any way profit from this electronic file.
- print this file and then sell that printed copy to others.
- store or distribute this file on any other website or another location where others are able to electronically retrieve it (such as Dropbox, One Drive, Facebook, etc.).
- email or send this file in any way to anyone. They must download it themselves directly from our website.

#### Copyright

All Content included on this website, such as text, graphics, logos, images, and software, is the property of Fun Early Learning or its Content suppliers and is protected by the U.S. and international copyright laws. The reproduction, modification, distribution, republication, display or performance of the Content on this website is strictly prohibited. All images/photos/clip art in this resource were created by Fun Early Learning, and cannot be copied, redistributed, altered, or sold.

This file is for personal or classroom use only. It is not for commercial use. By using it, you agree that you will not copy or reproduce this file except for your own personal, non-commercial use.

#### **Questions?**

If you are unclear about our Terms of Use, we're happy to help! Please email us at info@FunEarlyLearning.com and ask before making a purchase or downloading if your intended use is not covered by what is written here. We'll do our best to respond promptly. ©



### **Snap Cube Summer**

#### **About:**

Thank you so much for downloading this product! I hope it will be a great resource for you and that you will love it as much as I do! Please don't hesitate to contact me if you have any questions or concerns. I'm here to help in any way I can. Although I proof read these activities many times, sometimes errors do slip through. Please give me the opportunity to fix any errors or typos. You can email me at <a href="info@FunEarlyLearning.com">info@FunEarlyLearning.com</a>.

Please consider leaving a review. I am grateful for each one you provide. It is so beneficial for me and parents / educators needing learning materials.

Our Snap Cube Summer activity focuses on completing patterns, handwriting, and fine motor skills! We love using hands-on materials when we're learning. Our children stay engaged and having fun! In this activity, they will put the snap cubes together in the same shape as the summer mat. They will then trace the word on the page with a whiteboard marker.

Please note that the directions contain affiliate links.

#### Prep:

**Step 1:** Print all pages 5-10 in in color or pages 11-16in black and white.

**Step 2:** <u>Laminate</u> the pages and either leave them whole or <u>cut them in half.</u>

Step 3: Gather snap cubes and whiteboard markers!

#### **Directions:**

**Step 1:** Place the mat on the table that you would like to complete. Say the name of the picture on the mat.

**Step 2:** Make the picture on the page by connecting the snap cubes in the same pattern as the page. For the colored mats, connect the cubes in the same color and shape as the mat. For the black and white mats, you can use any color snap cube you would like.

**Step 3:** Trace the word at the top of the page with a whiteboard marker.

### Check out our website and social media for more freebies, ideas, and teaching tips!

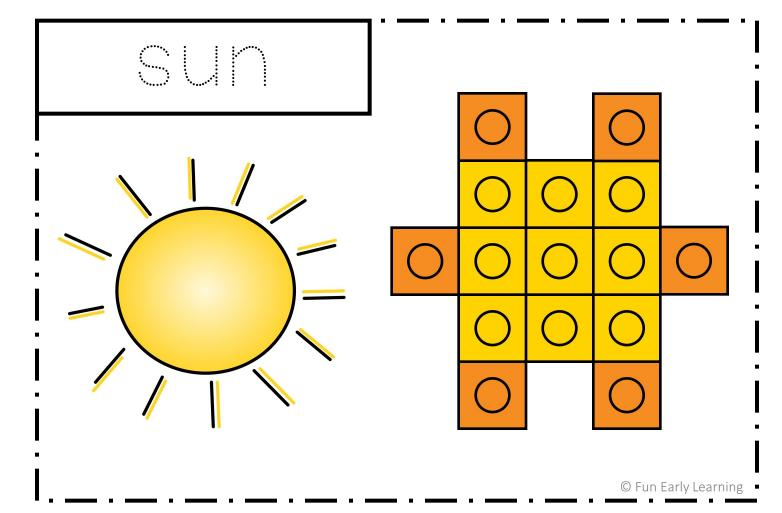


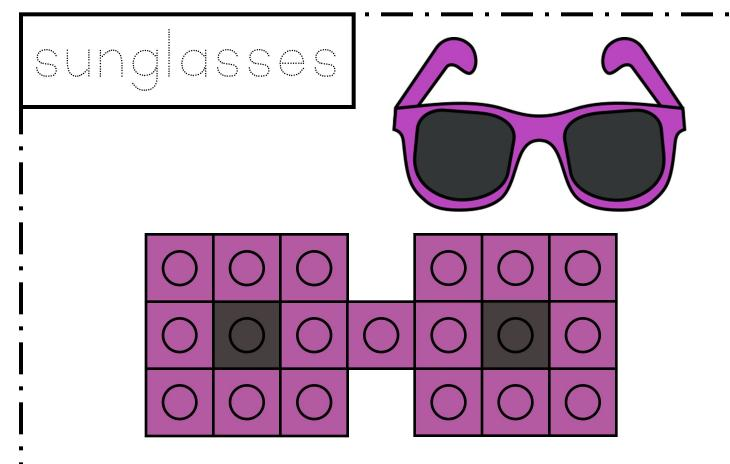




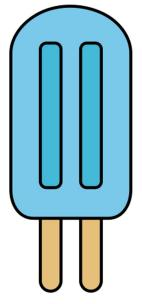


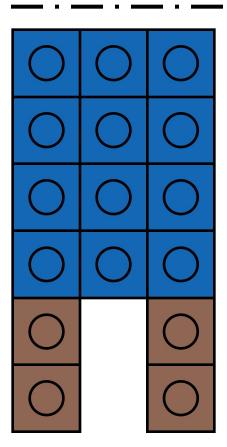






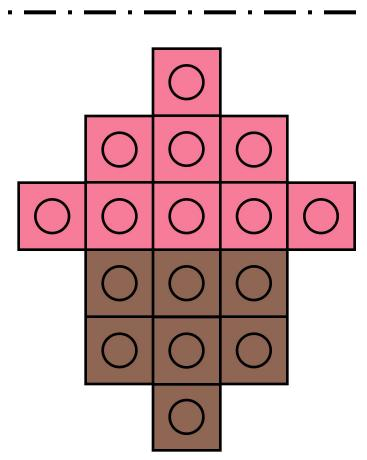


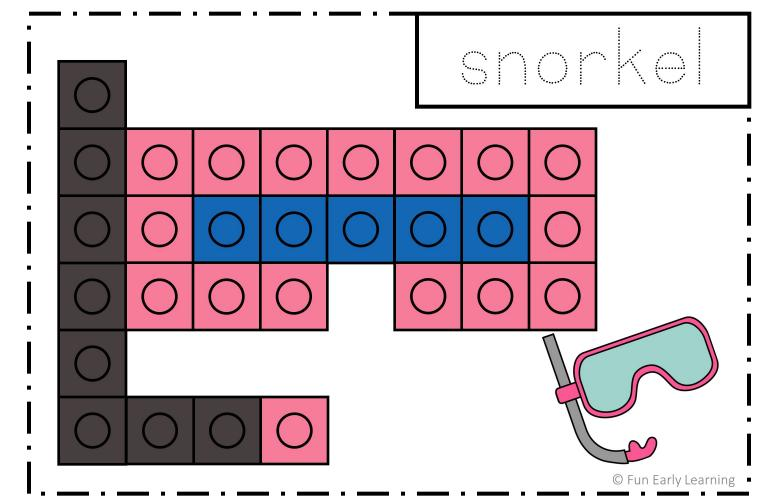


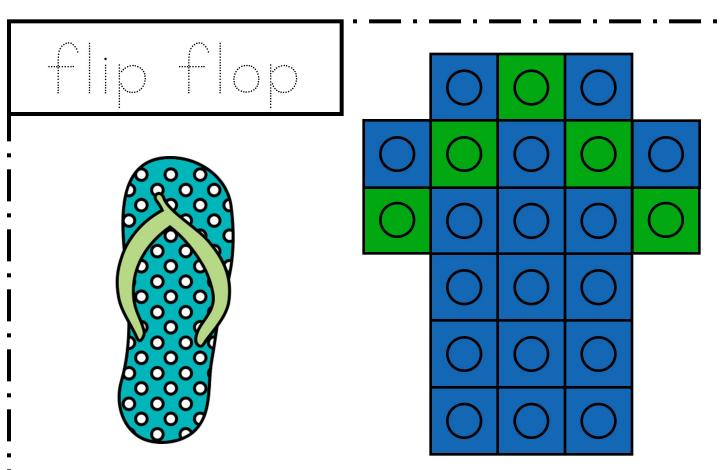


ice cream




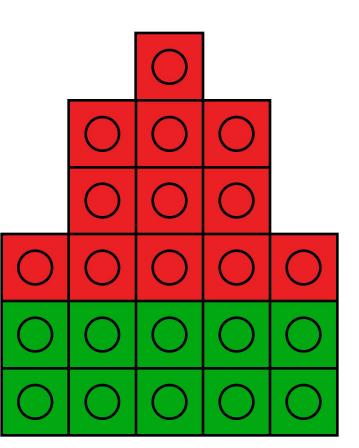






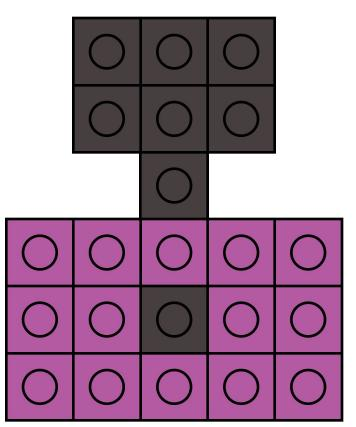







camera






## surfboard

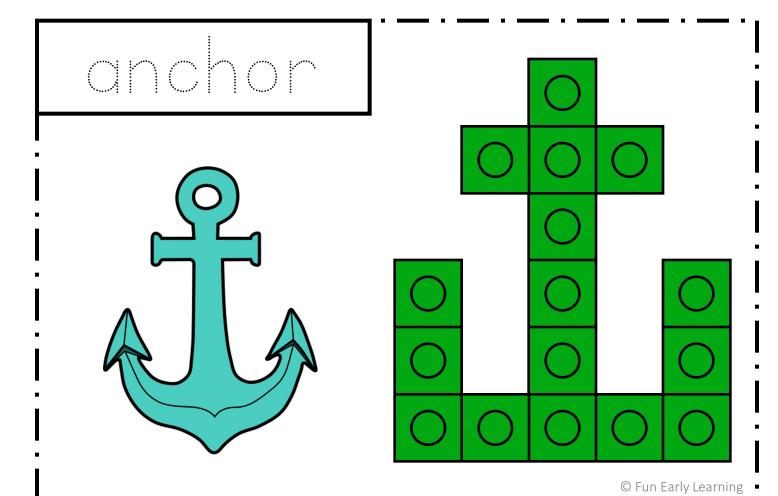


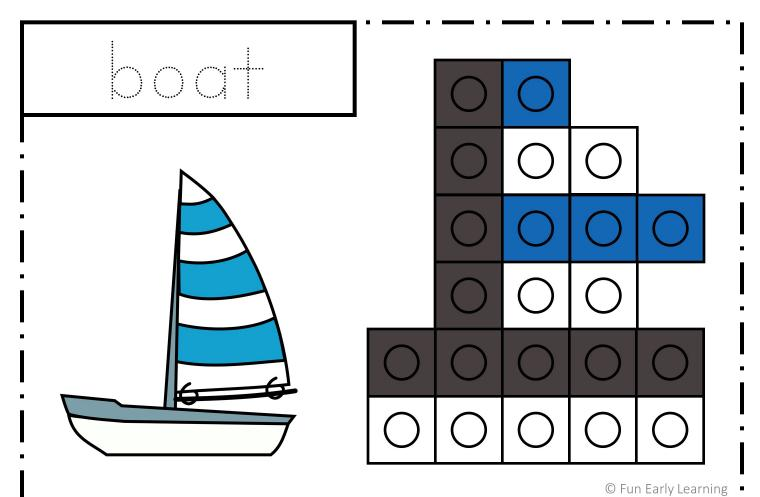


© Fun Early Learning •


# shell

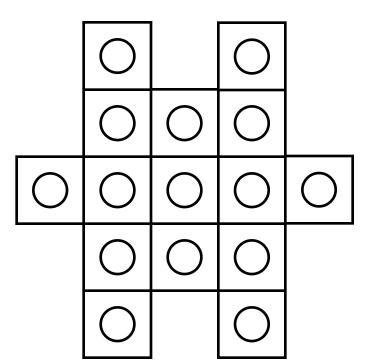






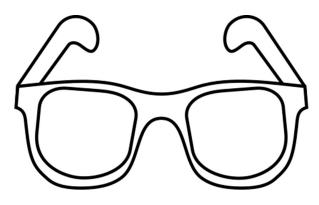
SUN





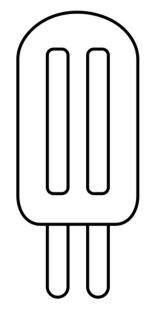
© Fun Early Learning


sunglasses



0	$\bigcirc$	$\bigcirc$		0	0	$\bigcirc$
0	0	0	0	0	0	$\bigcirc$
0	0	0		0	0	0

## popsicle

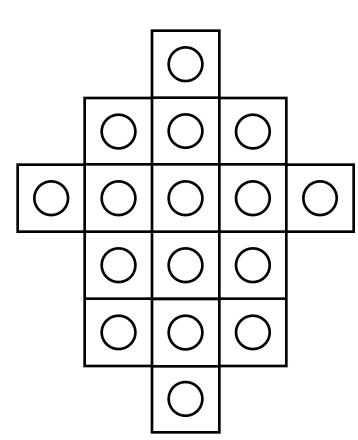


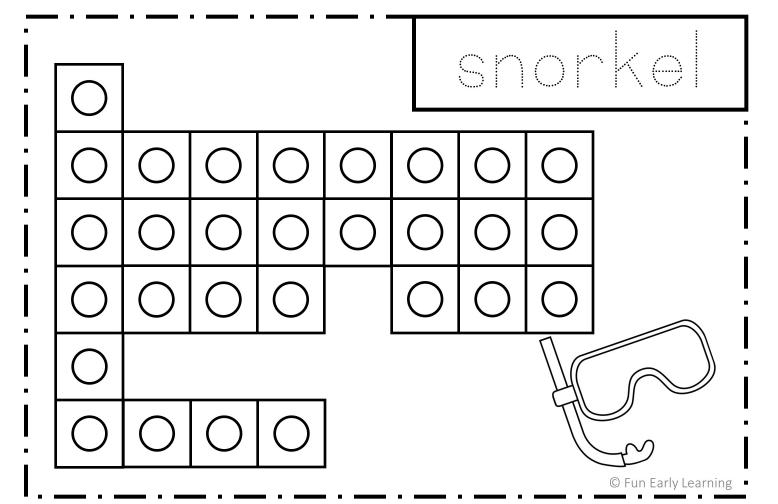


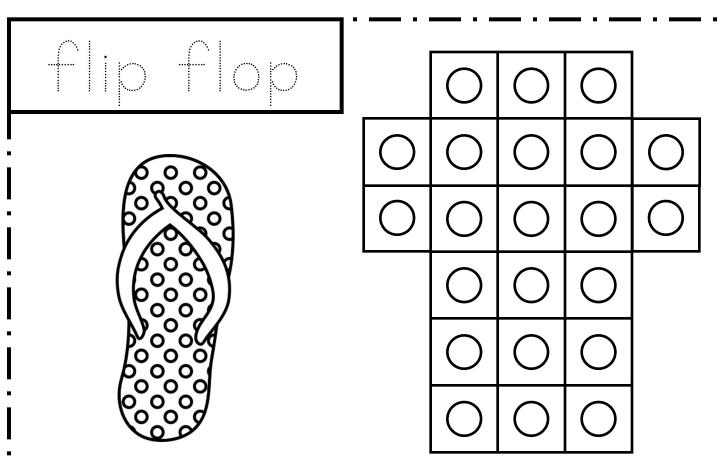
© Fun Early Learning

### ice cream




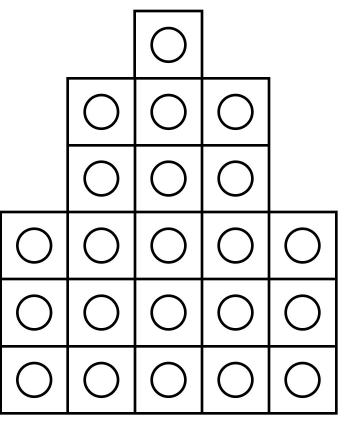







watermelon






© Fun Early Learning


camera



	$\bigcirc$	$\bigcirc$	$\bigcirc$	
	0	0	0	
·		0		
0	0	0	0	0
0	0	0	0	0
0	0	0	0	0

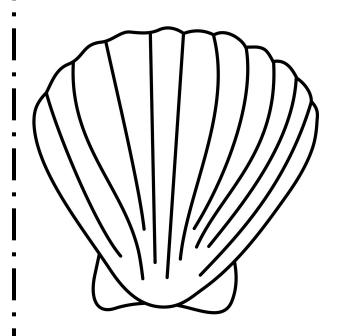
surfboard





© Fun Early Learning •

shell



 O
 O
 O

 O
 O
 O

 O
 O
 O

 O
 O
 O

 O
 O
 O

 O
 O
 O

 O
 O
 O

